Single Tenant Industrial Property for Sale

14900 Whitman Avenue North, Shoreline, WA 98133 \$2,200,000



Property Details

Address: 14900 Whitman Ave N. Shoreline, WA

Parcel Number: 282710-0015 2024 Property Taxes: \$20,922.15

Mixed Business (MB) Zoning:

Warehousing, Light Manufacturing, Retail, Allowed Uses:

Office, Single & Multi Family Residential

Light Manufacturing **Current Use:**

22,018 SF Lot Size: 8,591 SF **Total Building Size:**

Total No. of Buildings:

4,721 SF **Building 1 Size:** 3,870 SF **Building 2 Size:** 1970 Year Built: 1999 **Effective Year Built:**

14 Uncovered Spaces Parking:

Number of Tenants:

Type of Lease: NNN

Building 1: 14900 Whitman Ave N

Total Building Size: 4,721 SF Warehouse Size: 2,793 SF Office Size: 1.928 SF Clear Span Warehouse 480V 3-Phase Power 18' Interior Clearance 1 Grade Level Loading Door

6 Private Offices 3 Private Restrooms

Additional Storage

Building 2: 900 N. 149th St

Total Building Size: 3,870 SF Warehouse Size: 3,375 SF Office Size: 495 SF Clear Span Warehouse Heavy Power

18' Interior Clearance

1 Grade Level Loading Door

1 Private Office 2 Private Restrooms

1 Large Conference Room





Lease Summary

<u>Tenant</u>: West Coast Industries, Inc.

<u>Lease Type</u>: NNN

<u>Lease Commencement Date</u>: June 1, 2021 <u>Lease Expiration Date</u>: May 31, 2028

Option to Extend: None

Redevelopment Clause: Landlord has the right to terminate the lease with at least 18 months written notice to Tenant.

Landlord shall reimburse tenant for tenant's reasonable moving expenses.


Monthly Base Rent Schedule:

June 1, 2023 - May 31, 2024:	\$11,382.55
June 1, 2024 - May 31, 2025:	\$11,724.00
June 1, 2025 - May 31, 2026:	\$12,075.72
June 1, 2026 - May 31, 2027:	\$12,437.99
June 1, 2027 - May 31, 2028:	\$12,811.13




Property Photos

14900 Whitman Ave N.










Property Photos

14900 Whitman Ave N.











Lauren Hendricks (206) 999-9161 LaurenHendricks@Windermere.com www.CommercialSeattle.com Windermere Real Estate Midtown/Commercial 2420 2ndAvenue Seattle, WA 98121

